Injection of medications used in opioid substitution treatment in Australia after the introduction of a mixed partial agonist-antagonist formulation

Louisa Degenhardt, Briony K Larance, James R Bell, Adam R Winstock, Nicholas Lintzeris, Robert L Ali, Nicolas Scheuer and Richard P Mattick

pioid substitution treatment administering a substitute opioid to help manage withdrawal or maintain a patient on a controlled dose - aims to reduce illicit opioid use and its attendant harms.¹⁻⁴ Non-adherence with directions for taking opioid substitution treatment medication includes injection when it is not prescribed as injectable, and diversion for injection by a person for whom it is not prescribed.^{5,6} Both injection and diversion of pharmaceutical opioids (including those prescribed for pain management) cause significant public health problems in many countries.⁷⁻¹⁰ However, few strategies to deter injection or reduce diversion have been empirically evaluated.

In Australia, methadone is the most widely used opioid substitution treatment, but since November 2000, higher-dose formulations of buprenorphine (BPN; Subutex, Reckitt Benckiser) have been registered for this purpose. Implementation of BPN is largely based on that used for methadone (Box 1), but with very restricted availability of takeaway (unsupervised) doses, because of the problems of injection and diversion. Injection of BPN sublingual tablets has been associated with limb ischaemia and tissue necrosis, abscesses, cellulitis, endocarditis, nerve damage, thrombosis, pulmonary granuloma, and candida endophthalmitis.^{9,12-14}

Diversion and injection of opioid substitution treatment medications vary according to prescribing, client supervision and dispensing practices; cost of treatment; the availability of other drugs; and cultural factors.^{10,15} There is suggestive evidence that supervised dosing, and both dilution of methadone takeaways and restricted access to syringes facilitating injection of large volumes, may reduce diversion and injection, respectively.¹⁶ To deter injection, a new formulation of opioid substitution treatment has been developed - buprenorphine (a partial opioid agonist) combined with naloxone (an opioid antagonist) in a 4:1 ratio (BNX; Suboxone, Reckitt Benckiser).^{17,18} When taken sublingually, BNX's

ABSTRACT

Objectives: To examine the levels and predictors of injection of buprenorphine– naloxone (BNX) — a combination of a partial opioid agonist and an opioid antagonist for treating opioid dependence — which was specifically developed to limit injecting. Comparison was made with injecting of two other opioid substitution treatment medications, methadone and buprenorphine (BPN); severe harms have been documented after injection of the latter.

Design and participants: Injecting was studied in regular injecting drug users ("IDUs") and current opioid substitution treatment clients ("clients"). Regular IDUs are interviewed annually in each Australian capital city (about 900 per year) and data for 2003–2007 were used; 399 clients were interviewed in 2007. Data on injection of opioid substitution treatment medications between 2003 and 2007 were adjusted for availability of medications (from national sales data for methadone, BPN and BNX). Predictors of injecting were analysed by multiple regression analyses.

Setting: Capital cities of all Australian states and territories.

Main outcome measure: Injection of opioid substitution treatment medications among individuals both in and out of treatment.

Results: In the year after its introduction in Australia, BNX was injected less frequently and by fewer regular IDUs and clients compared with BPN, particularly when differences in the availability of medications were taken into account. Some individuals did nonetheless regularly inject BNX. Injection of methadone, BPN and BNX was more likely to occur among those injecting other pharmaceutical opioids.

Conclusions: A partial opioid agonist-antagonist combination appears to be less commonly and less frequently injected by clients in treatment and IDUs who are not. Further studies are needed to evaluate longer-term trends in use and harms.

MJA 2009; 191: 161-165

actions are indistinguishable from BPN alone. However, when injected by a person dependent on a full agonist, such as heroin or methadone (but who is *not* in withdrawal), BNX can precipitate a more aversive withdrawal syndrome than injecting BPN alone.^{17,19} There is also limited laboratory evidence that it can be injected by those already taking BPN without causing withdrawal features.²⁰

BNX was released on the Pharmaceutical Benefits Scheme in April 2006. Policies regarding takeaway doses have varied, but most Australian states have allowed a more liberal takeaway policy for BNX. Despite this, few clients receive more than 1 week's takeaway supply at a time. There is limited documented experience of the impact of the introduction of BNX on diversion and injection. We aimed to monitor the levels and predictors of injection of BNX, compared with injection of methadone and BPN, adjusting for availability.

METHODS

Injecting was studied in two populations: regular injecting drug users ("IDUs") not in opioid substitution treatment, and current opioid substitution treatment clients ("clients").

Regular IDUs

The Illicit Drug Reporting System (IDRS) is an established program of research that monitors trends in Australian illicit drug use and markets.^{11,21} It includes interviews with regular IDUs (about 900 each year) who are

1 Opioid substitution treatment in Australia

Opioid substitution treatment has been available in Australia for 15 years; treatment coverage is relatively good, with over 30 000 people receiving treatment.¹¹ Methadone, buprenorphine, and buprenorphine– naloxone are the medications used. Opioid substitution treatment is highly regulated through systems that include: accreditation for doctors and pharmacies to prescribe and dispense treatment; individual client registration; and a supervised dispensing model, based initially around specialist clinics, as well as primary care settings (including community pharmacies).

There are no restrictions on the length of time in treatment, and continued intermittent drug use while in treatment does not usually result in discharge.

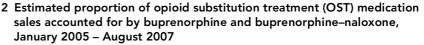
selected because of their involvement in central inner-city drug markets in Australian capital cities. We included data from the 2003–2007 IDRS interviews with IDUs.

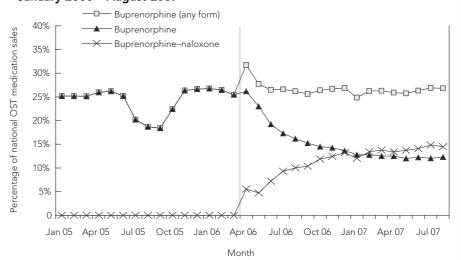
Clients enrolled in treatment

In 2007, structured interviews were conducted with 399 clients receiving methadone, BPN or BNX in private and public clinics in the capital cities of New South Wales, Victoria and South Australia. Participants had been in their current treatment episode for a median of 60 weeks (range, 1–1039 weeks).

Sales data for BPN, BNX and methadone

National monthly sales data for BPN and BNX were provided by Reckitt Benckiser, who also provided commercially available





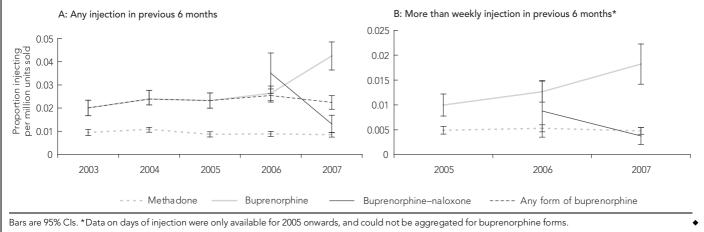
data on sales of methadone liquid formulations (Methadone syrup [GlaxoSmithKline] and Biodone [National Sales Solutions]). Sales data were expressed in "factored units" of average doses of methadone in Australia, assumed to be 70 mg, and average doses of buprenorphine (BPN or BNX), assumed to be 12 mg; these levels are derived from previous research on client doses in Australia.^{22,23}

Statistical analysis

Time trends in injection of opioid substitution treatment medications were plotted, with consideration given to the amount being prescribed. The data are presented as the ratio of the proportion of regular IDUs reporting injection of each opioid in the previous 6 months to the number (per 100 million) of factored units sold in the same 6month period. Thus, the levels of methadone, BPN and BNX injection documented among regular IDUs were "standardised" according to background availability (ie, amounts being prescribed).

Multiple logistic regression analyses were conducted using SPSS, version 17 (SPSS Inc, Chicago, Ill, USA) to ascertain the predictors of recent injection of opioid substitution treatment medication among IDUs and clients. The following variables were included: sex; age; prison history; jurisdiction of interview; heroin use; injection of methadone, BPN, BNX, and other pharmaceutical opioids (morphine, oxycodone); and, for clients only, number of months in treatment; any takeaway doses (in the previous month); and pharmacy dosing.

3 Ratio of injection of opioid substitution treatment (OST) medications by regular injecting drug users to volume of sales of OST medications, 2003–2007



4 Methadone, buprenorphine and buprenorphine-naloxone injection among regular injecting drug users (IDUs) currently not being treated, and clients enrolled in opioid substitution treatment (OST) in 2007

	Regular IDUs ($n = 513$)*		Current OST clients ($n = 399$) [†]	
Proportion injecting:	Per cent (95% CI)	No.	Per cent (95% CI)	No.
Methadone [‡]				(n = 157)
In the previous 6 months	17% (14%–20%)	89	24% (17%–31%)	37
Weekly or more frequently [§]	7% (5%–9%)	35	8% (4%–12%)	13
Buprenorphine				(n = 126)
In the previous 6 months	23% (19%–27%)	116	30% (22%–38%)	38
Weekly or more frequently§	8% (6%–10%)	43	13% (7%–19%)	17
Buprenorphine-naloxone				(<i>n</i> = 116)
In the previous 6 months	9% (7%–12%)	47	10% (5%–16%)	12
Weekly or more frequently $^{\$}$	3% (2%–5%)	12	7% (2%–12%)	8

All figures include injection of a client's own OST medication, both licitly and illicitly obtained.

* Data from Illicit Drug Reporting System interviews, 2007. † Data from interviews in 2007 with clients enrolled in OST (the proportions refer to those receiving that form of OST).

 The prevalence of injection of methadone includes Methadone syrup, Physeptone (GlaxoSmithKline) and Biodone (National Sales Solutions). § Proportions injecting on > 24/180 days.

Ethics approval

Ethics approval was obtained from the University of New South Wales Human Research Ethics Committee (HREC) (Committee A), South Eastern Sydney and Illawarra Area Health Service HREC (Northern Network), Sydney South West Area Health Service HREC (Western Zone), the University of Adelaide HREC, and the Victorian Department of Human Services HREC.

RESULTS

The proportion of opioid substitution treatment medication sales in Australia accounted for by BPN and BNX is shown in Box 2. There was a steady increase in sales of BNX from April 2006; by August 2007, it accounted for more of the total Australian opioid substitution treatment medication sales than BPN. The total buprenorphine (BPN plus BNX) market share did not change: it consistently accounted for just over 25% of all doses (with methadone accounting for the remainder).

Injection of opioid substitution treatment medications

Box 3 presents data on injection of the three opioid substitution treatment medications by regular IDUs in Australian capital cities, adjusting for the volume of sales of each medication type (expressed as the ratio of the proportions injecting in the previous 6 months per 100 million units sold in the same period). Injection of methadone includes Methadone syrup, Biodone and Physeptone (GlaxoSmithKline). The data were derived from the total samples of IDUs in each year reporting injection of each type of opioid substitution treatment in the previous 6 months.

The graphs clearly show that BPN was injected at a higher rate than methadone, adjusted for available volume. In 2006, when BNX was first introduced, the adjusted rate of any injection of BNX was higher than that for BPN, although more than weekly injection was less common. This had dropped substantially by 2007, with BNX having a lower level of injection relative to availability, compared with both methadone and BPN. This difference was particularly marked when more than weekly injection was considered, with BNX clearly having the lowest adjusted levels in 2007. Interestingly, the ratio for more than weekly BPN injection increased in 2007; although sales decreased, the level of more than weekly injection among regular IDUs did not

Box 4 shows the proportions of (i) regular IDUs not in any form of drug treatment, and (ii) clients currently in each form of opioid substitution treatment, who reported any and more than weekly injection of each opioid substitution treatment medication during the 6 months before interview. The former group represent a group injecting someone else's medication (ie, diversion); the latter represent a group presumed to be injecting their own medication (ie, non-adherence).

Among IDUs, there were no differences in levels of methadone or BPN injection. In contrast, BNX was less commonly injected in the previous 6 months (at any time, or more than weekly) compared with methadone and BPN (although the confidence intervals for proportions reporting more than weekly injection of methadone and BNX touched).

Among clients, significantly lower levels of any injection of own medication was reported by those taking BNX, compared with clients receiving methadone and BPN (there were no differences in the levels of injection reported by clients receiving methadone and BPN). However, levels of more than weekly injection were not significantly different among clients receiving BNX compared with those receiving methadone or BPN.

Predictors of recent injection of opioid substitution treatment

The results of multiple regression analysis of predictors of recent injection of opioid substitution treatment medications are shown in Box 5. In both clients and IDUs, the strongest predictors were the recent injection of other pharmaceutical opioids. Clients and IDUs who injected one type of medication were likely to inject a range of medications. Days of heroin use was not related to injection of opioid substitution treatment, and, for clients, nor was length of time in treatment. However, there were jurisdictional differences in the levels of injection of opioid substitution treatment medications. For example, IDUs from Western Australia and Queensland were 27.5 and 20.3 times, respectively, more likely to inject BNX than IDUs from NSW, reflecting lower levels of BNX prescribing in NSW.

DISCUSSION

We were able to assess changes in the levels of injection of opioid substitution treatment medications among at-risk IDUs in all Australian capital cities, adjusting for availability as indicated by sales data, and allowing for direct comparisons of three opioid substitution treatment medications. These data suggest that BNX is less likely to be regularly injected than either methadone or BPN, consistent with laboratory studies.²⁴

Given that BNX has not only overtaken market sales of BPN, but is also generally available as takeaway medication (unlike BPN), the deterrent effect of the combination product may be even greater than the comparisons in our study suggest. This finding has important implications for public health, given the potential for severe consequences of BPN injection. We acknowledge that particular local factors (eg, treatment access and the illicit drug market) will also exert a strong influence on non-adherence and injection. Nevertheless, our findings, together with those showing that weekly dispensed BNX treatment has comparable efficacy to and greater cost-effectiveness than daily supervised BPN,²⁵ suggest that BNX may be expanded as a safe and effective treatment, with perhaps less requirement for supervised dispensing.

5 Predictors of injection in the previous 6 months of opioid substitution treatment (OST) medication (odds ratios [95% CIs]) among regular injecting drug users (IDUs) currently not being treated, and clients enrolled in OST

Regular IDUs (n = 513)	Methadone injection	Buprenorphine injection	Buprenorphine- naloxone injection	
Male	1.2 (0.6–2.2)	1.2 (0.7–2.2)	1.1 (0.5–2.7)	
Age	1.0 (1.0–1.1)	1.0 (1.0–1.0)	0.9 (0.9–1.0)*	
Prison history	0.9 (0.5–1.5)	1.2 (0.7–2.0)	1.5 (0.7–3.3)	
Days of heroin use	1.0 (1.0–1.0)	1.0 (1.0–1.0)	1.0 (1.0–1.0)	
Injection of:				
Methadone	_	1.6 (0.8–3.1)	1.8 (0.7–4.7)	
Buprenorphine	1.7 (0.9–3.3)	—	7.9 (3.6–17.2)†	
Buprenorphine-naloxone	1.9 (0.8–4.5)	7.4 (3.5–15.9) [†]	_	
Morphine	4.3 (2.3–7.9)†	1.2 (0.7–2.1)	1.1 (0.5–2.5)	
Oxycodone	1.2 (0.7–2.2)	1.5 (0.9–2.6)	3.3 (1.5–7.2) [†]	
New South Wales	1.00	1.00	1.00	
Australian Capital Territory	0.8 (0.3–2.4)	4.7 (1.9–11.5) [†]	5.3 (0.5–59.2)	
Victoria	0.3 (0.1–0.8)*	1.5 (0.7–3.3)	12.9 (1.5–113.7)*	
Tasmania	2.2 (0.7–6.2)	0.4 (0.1–1.3)	‡	
South Australia	0.7 (0.3–2.0)	0.2 (0.1–0.9)*	‡	
Western Australia	0.4 (0.1–1.3)	0.7 (0.3–1.9)	27.5 (2.8–272.6) [†]	
Northern Territory	0.2 (0.1–0.7)*	0.2 (0.0–0.6) [†]	4.7 (0.2–100.0)	
Queensland	0.4 (0.1–1.0)*	0.9 (0.4–2.1)	20.3 (2.2–185.2)†	
Clients enrolled in OST [§]	Methadone injection	Buprenorphine injection	Buprenorphine– naloxone injection	
Male	1.2 (0.4–3.4)	0.3 (0.1–1.1)	0.4 (0.0–4.1)	
Age	1.0 (0.9–1.1)	1.0 (1.0–1.0)	1.0 (0.9–1.1)	
Prison history	0.9 (0.3–2.7)	0.6 (0.2–1.6)	7.7 (1.4–43.0)*	
Days of heroin use	1.0 (1.0–1.0)	1.0 (1.0–1.0)	1.0 (1.0–1.0)	
Time in treatment	1.0 (1.0–1.0)	1.0 (1.0–1.0)	1.0 (1.0–1.0)	
Takeaway dose(s)	1.1 (1.0–1.2)	0.9 (0.8–1.1)	1.1 (1.0–1.2)	
Dosed at pharmacy (v other)	2.7 (0.6–12.2)	6.8 (0.5–90.2)	9.0 (0.1–678.9)	
Injection of:				
Methadone	—	3.3 (0.1–161.0)	0.5 (0.3–8.7)	
Buprenorphine	6.7 (0.7–68.0)	—	0.7 (0.1–7.7)	
Buprenorphine-naloxone	1	10.0 (1.6–62.9)*	—	
Morphine	10.7 (3.0–38.8)†	2.0 (0.4–10.9)	15.0 (1.8–128.5)*	
Oxycodone	2.3 (0.6–8.9)	2.3 (0.4–13.8)	0.4 (0.0–5.5)	
Victoria	1.00	1.00	1.00	
New South Wales	21.5 (3.1–148.8)†	3.1 (0.2–43.1)	**	
South Australia	8.2 (0.8–85.3)	51.5 (2.0–1318.9)*	3.2 (0.0–234.7)	

* P < 0.05. + P < 0.01. + These variables were dropped from the model as redundant (no IDUs in these states reported recent injection of buprenorphine–naloxone).

§ Only clients currently receiving each form of OST were included in the regression analyses (sample sizes: methadone, n = 157; buprenorphine, n = 126; buprenorphine–naloxone, n = 116).

¶ Among clients who had injected their methadone, none had recently injected buprenorphine–naloxone. ** No clients in NSW reported recent injection of buprenorphine–naloxone.

Despite the lower levels of injection, we documented that BNX was injected by IDUs and clients. Thus, even with a formulation designed to deter injection, there continues to be some level of non-adherence and injection. Many factors independent of medication formulation are likely to influence the extent of diversion and injecting, including availability of heroin and policies allowing multiple takeaway doses, as well as client characteristics. Client selection to ensure takeaway doses are restricted to those who have largely ceased injecting and have social stability is the basis of the current Australasian Chapter of Addiction Medi-cine's Clinical Guidelines.²⁶ This recommendation is consistent with studies suggesting that the people most likely to inject BPN are more chaotic and socially marginalised.^{27,28}

There was clear evidence in our study that IDUs and clients who were injecting other pharmaceutical opioids were also more likely to inject opioid substitution treatment medication, suggesting a preference for injection, even if the medications are not designed to be injected. The role of injectable opioids as a form of opioid substitution treatment has been hotly debated. There is now evidence showing the feasibility and effectiveness of injectable opioid treatment in reducing unsanctioned drug use and related crime, and in enhancing general health and psychosocial functioning.²⁹ The propensity for this group to inject existing pharmaceutical opioids (eg, methadone, BPN, morphine) suggests that these medications may be more feasible alternatives to establishing a heroin treatment program, with all its complex medicolegal hurdles. A randomised controlled trial comparing injectable methadone, injectable heroin and oral methadone is currently underway in the United Kingdom.³⁰

A limitation of our study was that BNX's introduction was accompanied by an information campaign suggesting that injecting it would cause "bad effects", and emphasising the importance of patient selection; namely, that takeaway doses should only be provided to clients who were "stable". Doctors may have selected such patients for BNX, while those most at risk of injecting continued to receive BPN, and this might account in part for the higher levels of BPN injection. Further and ongoing studies are needed to investigate this and to examine possible changes across time in the levels and correlates of injection. The IDUs and clients recruited for our study were selected from capital cities and areas where levels of injection of opioid substitution treatment medications may be higher;

the levels of injection should not be taken to be representative of all clients in opioid substitution treatment in Australia.

In the 18 months after its introduction in Australia, BNX was injected by fewer IDUs and less frequently, compared with BPN, particularly given emerging differences in the availability of these different opioid substitution treatment medications. Some individuals did nonetheless regularly inject BNX. Postmarketing studies must continue for sufficient time to evaluate longer-term trends in use and harms, because it cannot be assumed that more IDUs will not develop practices to minimise the adverse consequences associated with injection of BNX. Although adaptations of drug formulations have an important role in minimising misuse of opioid medications and enhancing adherence with treatment, they must not replace good clinical care and ongoing patient assessment and monitoring. Furthermore, the trends reported here might change if BPN is no longer used as an opioid substitution treatment medication (as some people currently injecting BPN might begin BNX injection), or if other treatment conditions change. Research is underway to examine ongoing patterns of injecting of this medication.

ACKNOWLEDGEMENTS

We thank the many people receiving opioid substitution treatment, or who regularly inject drugs, who agreed to be interviewed; and Susannah O'Brien for her assistance with coordination of this project.

COMPETING INTERESTS

Louisa Degenhardt, Briony Larance and Richard Mattick were provided with an untied educational grant by Reckitt Benckiser to monitor the extent of injection of BNX, and to compare it with injection of established opioid substitution treatment medications; they and Adam Winstock have received support for speaking at workshops held by Reckitt Benckiser. Reckitt Benckiser had no role in the design, conduct, reporting, or analysis of the study, or in interpretation of the study results or preparation of the manuscript. James Bell and Robert Ali have previously received support for speaking at workshops held by Reckitt Benckiser and Schering Plough.

AUTHOR DETAILS

Louisa Degenhardt, PhD, MPsych(Clinical), Professor¹

Briony K Larance, BSc(Psych)(Hons), Senior Research Officer¹

James R Bell, FRACP, MD, FAChAM, Director² Adam R Winstock, MSc, MRCPsych, FAChAM, Senior Staff Specialist³

Nicholas Lintzeris, MBBS, PhD, FAChAM, Senior Staff Specialist³

Robert L Ali, MBBS, FFPHM, FAChAM, Director⁴

Nicolas Scheuer, PGDipEconometrics, BAppEconometrics, Statistical Officer¹ **Richard P Mattick**, PhD, MPsych(Clinical), Director¹

- 1 National Drug and Alcohol Research Centre, University of New South Wales, Sydney, NSW.
- 2 The Langton Centre, South Eastern Sydney and Illawarra Area Health Service, Sydney, NSW.
- 3 Drug Health Services, Sydney South West Area Health Service, Sydney, NSW.
- 4 WHO Collaborating Centre for the Treatment of Drug and Alcohol Problems, University of Adelaide, Adelaide, SA.

Correspondence: I.degenhardt@unsw.edu.au

REFERENCES

- 1 World Health Organization/United Nations Office of Drugs and Crime/Joint United Nations Programme on HIV/AIDS. WHO/UNODC/UNAIDS position paper: substitution maintenance therapy in the management of opioid dependence and HIV/AIDS prevention. Geneva: WHO, 2004.
- 2 Mattick RP, Kimber J, Breen C, Davoli M. Buprenorphine maintenance versus placebo or methadone maintenance for opioid dependence. *Cochrane Database Syst Rev* 2008; (2): CD002207.
- 3 Mattick RP, Kimber J, Breen C, Davoli M. Methadone maintenance therapy versus no opioid replacement therapy for opioid dependence. *Cochrane Database Syst Rev* 2003; (2): CD002209.
- 4 NHS National Institute for Health and Clinical Excellence. Methadone and buprenorphine for managing opioid dependence. NICE Technology Appraisal Guidance 114. London: NICE, 2007.
- 5 Inciardi JA, Surratt H, Kurtz SP, Burke JJ. The diversion of prescription drugs by health care workers in Cincinnati, Ohio. Subst Use Misuse 2006; 41: 255-264.
- 6 Inciardi JA, Surratt HL, Kurtz SP, Cicero TJ. Mechanisms of prescription drug diversion among druginvolved club- and street-based populations. *Pain Med* 2007; 8: 171-183.
- 7 Rajagopal MR, Joranson DE, Gilson AM. Medical use, misuse, and diversion of opioids in India. *Lancet* 2001; 358: 139-143.
- 8 Parfitt T. Designer drug Subutex takes its toll in Tbilisi. *Lancet* 2006; 368: 273-274.
- 9 Jenkinson R, Clark NC, Fry CL, Dobbin M. Buprenorphine diversion and injection in Melbourne, Australia: an emerging issue? Addiction 2005; 100: 197-205.
- 10 Lintzeris N, Lenne M, Ritter A. Methadone injecting in Australia: a tale of two cities. *Addiction* 1999; 94: 1175-1178.
- 11 O'Brien S, Black E, Roxburgh A, et al. Australian drug trends 2006: findings from the Illicit Drug Reporting System (IDRS). NDARC Monograph 60. Sydney: National Drug and Alcohol Research Centre, University of New South Wales, 2007.
- 12 Degenhardt L, Larance B, Mathers B, et al. Benefits and risks of pharmaceutical opioids: essential treatment and diverted medication. A global review of availability, extra-medical use, injection and the association with HIV. Sydney: National Drug and Alcohol Research Centre, University of New South Wales, 2008.
- 13 Aboltins CA, Daffy JR, Allen P. Fungal endophthalmitis in intravenous drug users injecting buprenorphine contaminated with oral *Candida* species [letter]. *Med J Aust* 2005; 182: 427.
- 14 Winstock AR, Lea T, Sheridan J. Prevalence of diversion and injection of methadone and buprenorphine among clients receiving opioid treatment at community pharmacies in New

South Wales, Australia. *Int J Drug Policy* 2008; 19: 450-458.

- 15 Ritter A, Di Natale R. The relationship between take-away methadone policies and methadone diversion. Drug Alcohol Rev 2005; 24: 347-352.
- 16 Humeniuk R, Ali R, McGregor C, Darke S. Prevalence and correlates of intravenous methadone syrup administration in Adelaide, Australia. Addiction 2003; 98: 413-418.
- 17 Bell J, Byron G, Gibson A, Morris A. A pilot study of buprenorphine-naloxone combination tablet (SuboxoneTM) in the treatment of opioid dependence. Drug Alcohol Rev 2004; 23: 311-317.
- 18 McAleer SD, Mills RJ, Polack T, et al. Pharmacokinetics of high-dose buprenorphine following single administration of sublingual tablet formulations in opioid naive healthy male volunteers under a naltrexone block. Drug Alcohol Depend 2003; 72: 75-83.
- 19 Ling W, Smith D. Buprenorphine: blending practice with research. J Subst Abuse Treat 2002; 23: 87-92.
- 20 Harris D, Jones RT, Welm S, et al. Buprenorphine and naloxone co-administration in opiatedependent patients stabilized on sublingual buprenorphine. *Drug Alcohol Depend* 2000; 61: 85-94.
- 21 Topp L, McKetin R. Supporting evidence-based policy-making: a case study of the IDRS. Bulletin on Narcotics 2003; LV, Nos 1 and 2: 23-30.
- 22 Winstock AR, Lea T, Madden A, Bath N. Know-+ledge about buprenorphine and methadone among those receiving treatment for opioid dependence. *Drugs Educ Prev Policy* 2008; 15: 395-409.
- 23 Lintzeris N, Pritchard E, Sciacchitano L. Investigation of methadone dosing in Victoria: factors influencing dosing levels. Melbourne: Turning Point Alcohol and Drug Centre, 2007.
- 24 Stoller KB, Bigelow GE, Walsh S, Strain EC. Effects of buprenorphine/naloxone in opioid-dependent humans. Psychopharmacology 2001; 154: 230-242.
- 25 Bell J, Shanahan M, Mutch C, et al. A randomized trial of effectiveness and cost-effectiveness of observed versus unobserved administration of buprenorphine-naloxone for heroin dependence. Addiction 2007; 102: 1899-1907.
- 26 Royal Australasian College of Physicians Australasian Chapter of Addiction Medicine. Clinical guidelines: assessing suitability for unsupervised medication doses in the treatment of opioid dependency. http://www.racp.edu.au/page/ about-the-racp/structure/australasian-chapter-ofaddiction-medicine (accessed Apr 2009).
- 27 Vidal-Trecan G, Varescon I, Nabet N, Boissonnas A. Intravenous use of prescribed sublingual buprenorphine tablets by drug users receiving maintenance therapy in France. *Drug Alcohol Depend* 2003; 69: 175-181.
- 28 Guichard A, Lert F, Calderon C, et al. Illicit drug use and injection practices among drug users on methadone and buprenorphine maintenance treatment in France. Addiction 2003; 98: 1585-1597.
- 29 Haasen C, Verthein U, Degkwitz P, et al. Heroinassisted treatment for opioid dependence: randomised controlled trial. *Br J Psychiatry* 2007; 191: 55-62.
- 30 Lintzeris N, Strang J, Metrebian N, et al; RIOTT Group. Methodology for the Randomised Injecting Opioid Treatment Trial (RIOTT): evaluating injectable methadone and injectable heroin treatment versus optimised oral methadone treatment in the UK. *Harm Reduct J* 2006; 3: 28.

(Received 11 Aug 2008, accepted 15 Jan 2009)